

# SPARX18

WASHBEAM TWINZOOM



# The Washbeam Sparx 18 with TwinZoom enormously versatile, bright and quiet!

The Sparx 18 LED washlight, with TwinZoom and 37x 40 watt LED output, is an absolute all-rounder and enables impressive washlight applications in completely new dimensions.

The optical system guarantees perfectly homogeneous illumination and effective multicolour applications in unimagined variety and brilliance. With the help of the innovative, segmentally controllable TwinZoom of 3°-70° (1:23), lighting engineers can create lighting scenarios that were previously unthinkable in this form. The basic colour temperature, from which all colours are automatically mixed, is freely selectable on the Sparx 18, making it an excellent addition to any lighting ensemble. In conjunction with the LED single pixel control, it also shows its strengths in backlighting. The Sparx 18 enables lighting design at its best, with fascinating colour gradients and unique beam effects and shapes. With its compact design and a weight of only 22 kg, the Sparx 18 is ideally suited for use on tour. In addition, thanks to special heatpipe cooling, the Sparx 18 is so extremely quiet that it is barely audible.





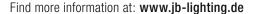








**Ethernet** Bluetooth



## **SPARX 18 SPECIAL FEATURE: TWINZOOM**


With the TwinZoom, the outer LED ring and the inner area can be zoomed separately from each other – completely infinitely variable from 3°-70° (1:23). This makes it possible to create absolutely innovative, beautifully shaped and effective lighting scenes that you never dared to dream of.















SPARX 18
37x 40 Watt RGBW-LED
23,000 lm
CRI > 85

### STEPLESS ZOOM: 3°-70° (1:23)

The luminosity and zoom range of 3°-70° of the Sparx 18 are impressive. Virtually noiseless, absolutely precise and fast, the Sparx 18 changes from extremely narrow to wide beam distribution. When TwinZoom is used, you can be sure of its wow factor.



Narrow beam with minimal zoom: 3°



Wide beam distribution at a maximum zoom of  $70^{\circ}$ 

#### HARD EDGE & SOFT EDGE

Thanks to the scattered light-optimised beam of the Sparx 18 and the TwinZoom, precise, extremely homogeneous light projections from Hard Edge to Soft Edge can be produced.



Hard Edge



Soft Edge



# PERFECTLY STAGED: MULTICOLOR BEAMS & GRADIENTS

The Sparx 18 from JB-Lighting is a lighting artist that plays a decisive role on every stage with its brightness, variety of colors and patterns. It is so multifaceted, colorful and versatile that it integrates perfectly into any lighting ensemble. Sometimes it holds back discreetly and then skilfully puts itself back in the spotlight to set highlights – whether in the theatre, at trade fairs, events or TV appearances.





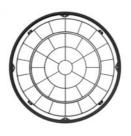






#### **OPTIONAL: HONEYCOMB**

Should it be necessary for special uses to further reduce the minimum stray light of the Sparx 18 beam, it can be equipped with a honeycomb screen as an optional extra.



#### **OPTIONAL: BEAMSHAPE MODULE**

The continuously rotatable and positionable beam shape creates asymmetrical, oval beams. This beam form is suitable e.g. in the theatre excellent as an aisle light or at trade fairs for the illumination of rectangular objects. Of course, the TwinZoom can also be used in this case to individually adjust the beam width and characteristics. In combination with the endless rotation of the Beamshape module, extremely dynamic, circular animation effects can also be achieved.

















# BEAM AND SHOW EFFECTS OF THE HIGHEST QUALITY

The Sparx 18 is an LED washlight that leaves nothing to be desired. Thanks to TwinZoom and Sparkle effects, individual pixel control, perfect dimming properties and optimised color mixing, its light performance knows no bounds even in backlighting. And as befits a Rock ,n' Roller, it also has a separate CTC, Glow and Color Spread channel for additional color effects.

# Optics and light source

- 37 RGBW high-performance LEDs of 40 W each, 23,000 lm; CRI > 85
- > 20.000 h life time
- Flicker-free operation, camera mode: 100, 120 and 600 Hz
- TwinZoom system: Zoom range 3°-70° (1:23)
- Highly efficient optics for perfect color mixing

#### Effects

- Individual LED control Single pixel control
- Sparkle channel for dynamic effects
- Multiple layers with independent patterns can be stacked on top of each other
- Countless color and pattern combinations
- Glow channel and Color spread channel as additional color effects
- Separate CTC channel
- · Optimised color mixing behaviour
- High-resolution, steplessly variable dimmer 0-100%
- · Color-accurate dimming
- Electronic strobe with pulse and random effects
- TwinZoom effects: Multicolor beams and innovative beam shapes
- Basic color temperature can be selected: 2700 K, 3200 K, 4200 K, 5600 K, 6000 K, 6500 K, 7000 K or 8000 K

# Movement

- 3 phase extra strong stepping motors
- · Precise, very fast and silent movement
- 540° pan / 330° tilt

#### ( Control and programming

- USITT DMX-512, RDM
- Ethernet interface with Art-Net, sACN and Kling-Net
- Wireless DMX / RDM Lumen Radio CRMX TiMo
- Bluetooth, Wifi
- Color touch display with function keys and battery backup
- Mini USB for software update
- Stand-alone mode, master/slave function
- Built-in DMX analyser

#### ( Construction

- · Robust, roadworthy design
- Individually changeable LEDs
- Fan control for almost noiseless operation, 29 dB(A)
- Graphical display, electronically revolvable
- Neutrik 5pin XLR IN/OUT
- Neutrik etherCON RJ45 IN/OUT
- Neutrik powerCON TRUE1 IN/OUT

#### 

 2 Omega brackets with Original Camloc® fasteners for quick and convenient installation in any position, with four different fastening options

#### Electrical specification

- Max. power consumption 1,300 VA
- Input voltage range 100 V-240 V, 50/60 Hz

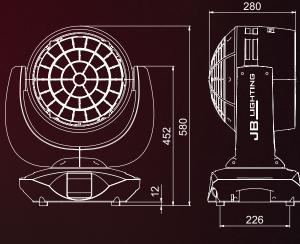
# ( Mechanical specifications

- Dimensions: B 481 x D 308 x H 580 mm
- Weight: 22 kg

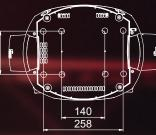
# Scope of delivery

- Schuko on powerCON TRUE1, flexible rubber cable (2 m long, 3 x 1.5 mm²)
- 2 Omega brackets

#### **Dimensions:**







## (+) Accessories:

- Beamshape module (Code ZU0018)
- Honeycomb (Code ZU0020)
- AMPTOWN single with SiP foam inlet (Code CASE33)
   Dimensions: B 60 x D 60 x H 80 cm
   Weight without (incl. fixtures): approx. 42 (64) kg
- AMPTOWN double with SiP foam inlet (Code CASE34)
   Dimensions: B 100 x D 60 x H 80 cm
   Weight without (incl. fixtures): approx. 60 (104) kg





JB-Lighting Lichtanlagentechnik GmbH Sallersteig 15 · D-89134 Blaustein · Tel. +49 (0)7304 9617-0 E-Mail: info@jb-lighting.de · www.jb-lighting.de